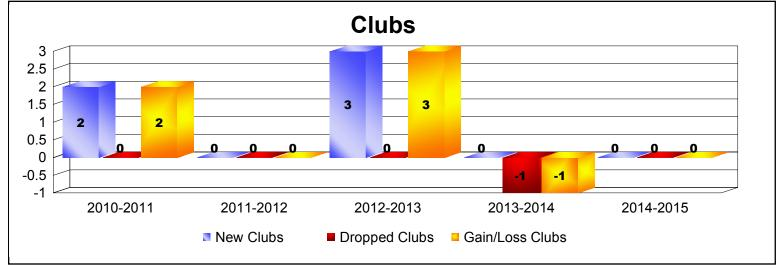
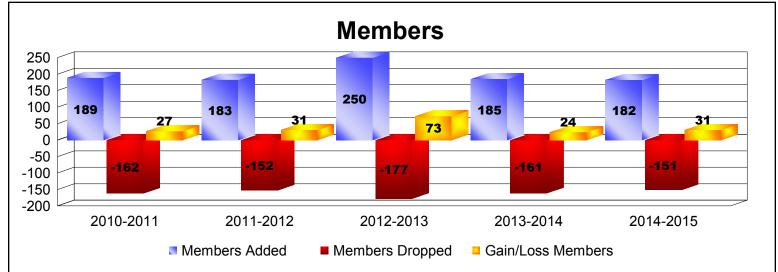
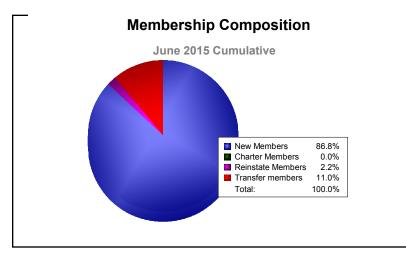
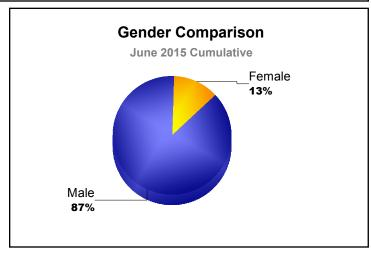
District 111BS As of June 2015 Cumulative

Year	New Clubs	Dropped Clubs	Gain/ Loss Clubs	New Members	Charter Members	Reinstate Members	Transfer Members	Total Member Added	Total Members Dropped	Gain/ Loss Members
2010-2011	2	0	2	122	48	3	16	189	-162	27
2011-2012	0	0	0	159	0	6	18	183	-152	31
2012-2013	3	0	3	156	79	1	14	250	-177	73
2013-2014	0	-1	-1	170	0	2	13	185	-161	24
2014-2015	0	0	0	158	0	4	20	182	-151	31
Average	1	0	1	153	25	3	16	198	-161	37









MBR0065 Page 1 of 1 7/23/2015 9:09:02AM